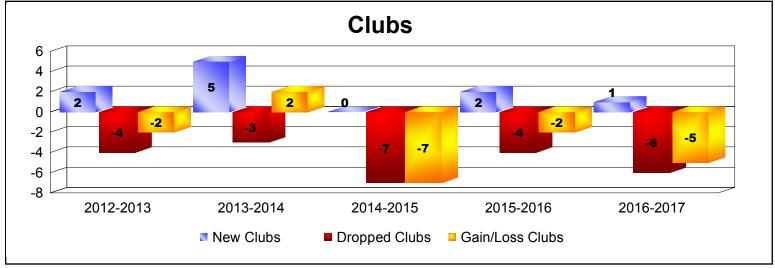
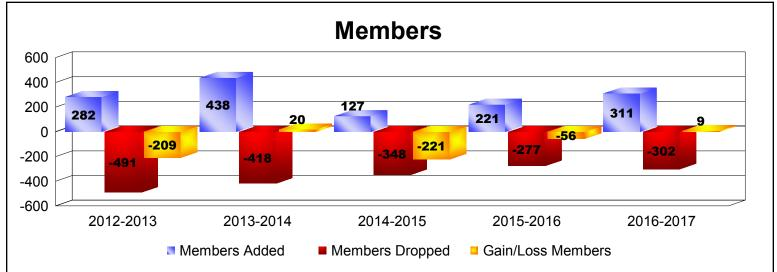
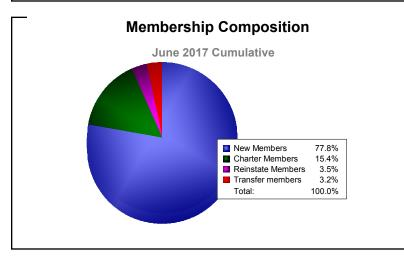
District LB 2

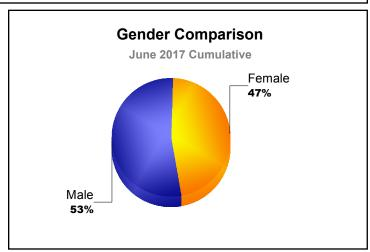
As of June 2017 Cumulative

Year	New Clubs	Dropped Clubs	Gain/ Loss Clubs	New Members	Charter Members	Reinstate Members	Transfer Members	Total Member Added	Total Members Dropped	Gain/ Loss Members
2012-2013	2	-4	-2	154	42	85	1	282	-491	-209
2013-2014	5	-3	2	162	117	158	1	438	-418	20
2014-2015	0	-7	-7	98	15	12	2	127	-348	-221
2015-2016	2	-4	-2	127	65	27	2	221	-277	-56
2016-2017	1	-6	-5	242	48	11	10	311	-302	9
Average	2	-5	-3	157	57	59	3	276	-367	-91









MBR0065 Page 1 of 1 7/21/2017 12:49:04PM